

MONTHLY MEMBERSHIP PROGRESS REPORT

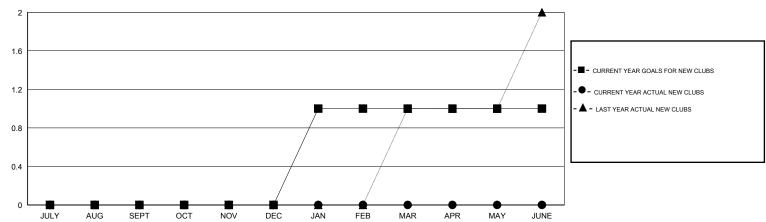
District 2 E2

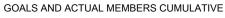
Results as of: 2/29/2016

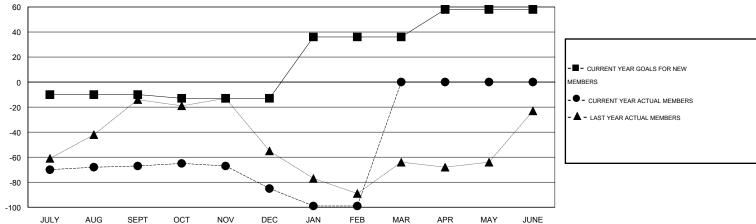
GMT: HAL GRIFFIN LOCATION TEXAS GMT CA 1

		Clubs					Members		
	RESUL	TS FOR 2015-2016			RESULTS FOR 2015-2016				
QUARTER	NEW CLUB GOAL	NEW CLUBS	DROPPED CLUBS	NET GAIN/LOSS	QUARTER	NEW MEMBER GOAL	CHARTER AND NEW MEMBERS ADDED	DROPPED MEMBERS	NET GAIN/LOSS
JULY/AUG/SEPT	0	0	1	-1	JULY/AUG/SEPT	-10	73 52	140	-67
OCT/NOV/DEC JAN/FEB/MAR	1	0	0	0	OCT/NOV/DEC JAN/FEB/MAR	-3 49	55	70 69	-18 -14
APR/MAY/JUNE	0	U	0	0	APR/MAY/JUNE	22	0	0	0

GOALS AND ACTUAL NEW CLUBS CUMULATIVE







DROPPED CLUBS: 1 DROPPED MEMBERS		52 CLUBS OF 72 ADDED 1 OR MORE NEW MEMBERS	GENDER DISTRIBUTION MALE 1,402 (65.51%) FEMALE 738 (34.49%)		
DECEASED CLUB CANCELLED	12 0	CLICK HERE FOR HEALTH ASSESSMENT DATA	FAMILY UNIT MEMBERS		381
OTHER	267	ACCECUMENT BATA	HEAD OF HOUSEHOLD		189
TOTAL	279		NON-HEAD OF HOUSEHOLD	192	